Minimum width for 270 / 280 HS = 37" NET Minimum width for 570 / 580 SH = 20" NET Minimum width for 680 CAS/ AWN = 23.5" NET Minimum width for 770 / 780 PW = 17.5" NET Available in 80 series DP (not 70 DP) Not available for A680 Picture Window

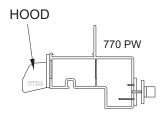
### Ventilators

Ventilators occupy 4 square inches of cross flow ventilation and provide allowable ventilation volume of 10 pascals at 10 CFM.



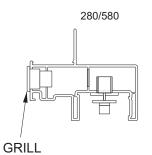


VENTILATOR HOOD 70 SERIES TV4000 WHITE - TA4205/395 BH163301 ALMOND - TA4205/243 BH163254 CLAY - TA4205/898 BH163251 BRONZE - TA4205/068 BH163192

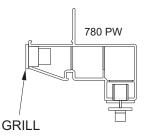




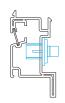
VENTILATOR (70 series) LEFT - XO WHITE - BH163701 - 49086601 ALMOND - BH163654 - 49086654 CLAY - BH163651 - 49086651 VENTILATOR (70 series) RIGHT - OX WHITE - BH163701 - 49086601 ALMOND - BH163654 - 49086654 CLAY - BH163651 - 49086651







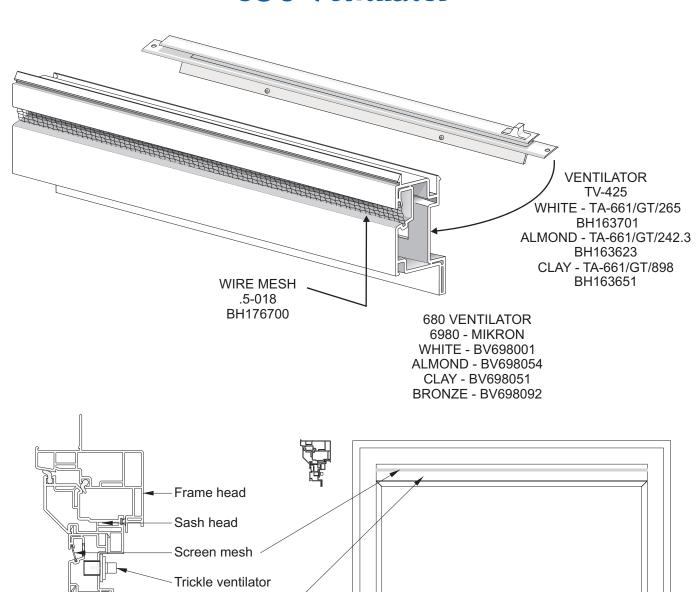
HORIZONTAL VISTA 80 SERIES WHITE - BH207301 ALMOND - BH207354 CLAY - BH207351 BRONZE - BH264392





VENTILATOR FILLER BAR (170 fixed / 680 sash) WHITE - BV698001 ALMOND - BV698054 CLAY - BV698051 BRZ/WH - BV698092 VENTILATOR (80 series) LEFT -XO WHITE - BH163701 - 49086601 ALMOND - BH163654 - 49086654 CLAY - BH163651 - 49086651 VENTILATOR (80 series) RIGHT - OX WHITE - BH163701 - 49086601 ALMOND - BH163654 - 49086654 CLAY - BH163651 - 49086651

## 680 Ventilator

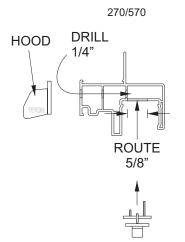


Ventilator filler bar

Insulated glass unit



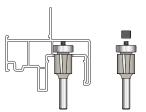
## Field Service Procedure Ventilator installation



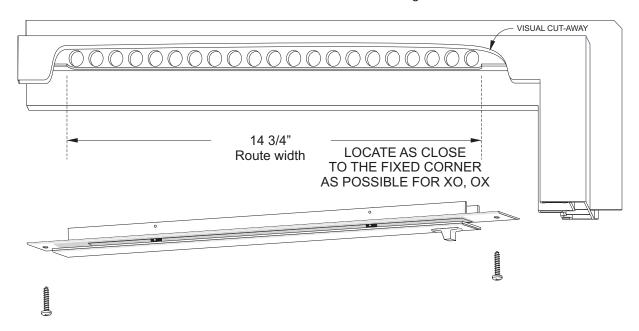
Route for the ventilator before drilling the 1/4" vent holes or routing for the vista. The interior wall is sometimes used as a guide for router bearing guides or routers to maintain a straight line during cutting.



5/8" Flush Trimmer Router bit w/ guide bearing 1/4" shank



Removing the bearing nut will allow the bit a deeper cutting depth for 70 series profiles. The bearing must guide along the frame web as illustrated to insure a straight cut.



#### **LOCATION OPTIONS:**

Ventilators for XO and OX are located as close to the fixed corner as possible (determined by the capability of the router). The hood or vista is centered over the width of the fixed glass; therefore the 1/4" vent holes as illustrated above may not always align with the ventilator routed opening.

Ventilators for an XOX, single hung or picture window are centered in front of the fixed glass as well as the hood or visa on the exterior.

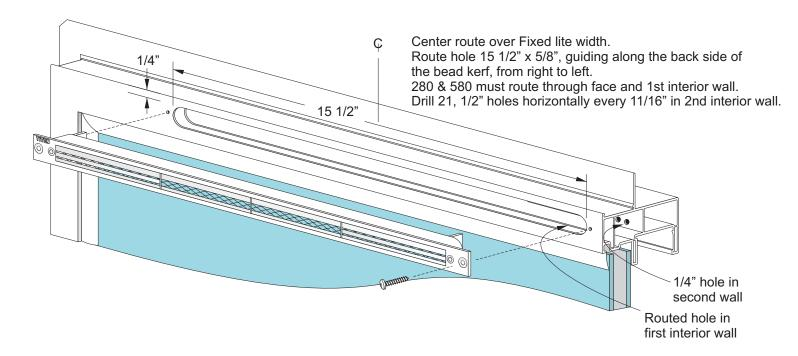
In some situations the anti lift will have to be removed or relocated away from the ventilator to allow clearance for sash removal. The sash may not clear the sill when positioned under the ventilator.





# Field Service Procedure Ventilator installation

### Vista Installation



## Hood Installation

